Dear patient,

We would like to thank you for your trust in us and assure you that all our staff will do their utmost to ensure that your stay with us is as smooth as possible.

You are	expected:	/	/	/
at				_

The team would contact you the day before your intervention should your admission time have to change.

Maternity unit: +352 26 333 9310

Gynecology unit: +352 26 333 9210

Following your visit to the Pre-Hospitalisation Department, you will find all the information you need regarding your hospital admission in this document.

If, for any reason, you are unable to attend on the above date, please advise:

• Clinique Bohler's PréHospitalisation unit :

+ 352 26 333 9020 (de 7h à 19h)



Hôpitaux Robert Schuman

T +352 2466-1

Our teams are available for any further information you may require. We hope you have a pleasant stay with us and a swift recovery.

USEFUL INFORMATION

CLINIQUE BOHLER RECEPTION

T +352 26 333-1

Welcome booklet

- Your admission
- Your stay
- Your rights and duties
- Practical information

Request your welcome booklet or scan this QR Code.



Acteurdemasante.lu: the Hôpitaux Robert Schuman healthcare platform




For patients, their carers and anybody interested in healthcare subjects, the "Acteur de ma santé" platform covers education, health and therapeutic education.

Num Orbis 1023656 DEPLIANT SERVICE PRE HOSPITALISATION CBK EN W. 05/23- Ed. 05/23 Printed in Luxembourg



RECOMMENDATIONS BEFORE YOUR HOSPITALISATION

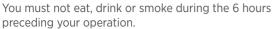




Preparations at home



Fasting before your operation





Your medication

Take your usual medication, depending on the advice you were given by the anaesthetist at your pre-hospitalisation appointment.

Pre-operation skin preparation

Pre-operation skin preparation is a necessary measure intended to reduce the risk of infection.

Pre-operation shower

- Take a shower on the morning of the day you are going to hospital using the soap you were given by the Pre-Hospitalisation Department or a new liquid
- Dry yourself with a clean towel
- Do not apply any cream, perfume or deodorant
- Get dressed in clean clothes

If you think you may have difficulty showering, please inform our care team.

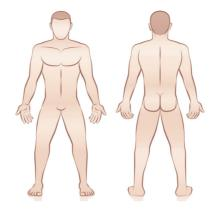
Soap your entire body starting with your hair by lathering from top to bottom.

Pay particular attention to the area that is to be operated on and the followin parts of your body:

- Neck, armpits
- Umbilicus
- Groin fold
- Anogenital region
- Nails, hands and feet



Hair removal



Depending on the medical advice you have received, body hair should be removed on the day of the operation.

Hair can be removed using:



- Hair clippers



- Hair removal cream: Carry out a skin test on a small area before use. Follow the manufacturer's guidelines and use a sealed product.

Do not use:



- A mechanical or electrical razor (risk of microcuts which can be a source of infection)



- Wax hair removal techniques (risk of infection when the hair regrows)

Recommendations

Remember to:





Brush your teeth (without swallowing any water)





Ensure nails are clean and short



Remove nail polish (even clear varnish) and remove fake nails (hands and feet)





- Remove all make up



Remove jewellery, Wedding ring, any piercings





Do not wear contact lenses

On your admission to the hospital



Present yourself at the admissions department with:

- Your identity card
- ☐ Your social security and private health insurance card
- ☐ Your signed informed surgical/medical consent

Please also ensure that you have everything you need for your stay:

- Clothes
- ☐ Toiletries, including towels and flannels
- ☐ Slippers (shoes and/or slippers that fasten to prevent falls)
- ☐ Change to buy water from the vending machine
- ☐ Specific medical devices (crutches, walking frame, prosthetics....)
- ☐ Glycaemia device
- Personal medication



Please do not bring valuable items or large sums of money with you. A safe is available in each room.

Discharge from hospital

Outpatient surgery:

If your discharge is planned for the day of your opera-

- You must be accompanied when you leave the
- You must not drive yourself home

You will be given post-operative advice by your surgeon and the medical team responsible for your care.

Overnight stay (at least 1 night in hospital)

You will be given post-operative advice by your surgeon and the medical team responsible for your care. The discharge is done in the morning, at the latest at

We look forward to seeing you soon and will be happy to provide any further information you may require prior to your surgery. Thank you for your collaboration.

Your Pre-hospitalisation team